121 Tech Drive Sanford, FL 32771 (407) 322-4000 Fax: (407) 321-9700 www.hernonmfg.com

Technical Data Sheet **Instantbond 112**

December 2009

Page 1 of 3

Product Description

Hernon® Instantbond 112 is a low viscosity, state-ofthe-art. single component, solventless. temperature curing cyanoacrylate adhesive that polymerizes rapidly when pressed into a thin film between parts. The presence of surface moisture commences the cure of the adhesive. Instantbond 112 develops handling strength within seconds and full functional strength in a few hours. Instantbond 112 can bond a wide variety of surfaces including thermoplastics, elastomers, ceramics, leather, cork, and paper, but is particularly suited for bonding metal substrates. Notwithstanding the superior bonding capability of Instantbond 112, it is NOT recommended for long-term glass to glass bonding applications.

Typical Applications

Bonding

Rubber bumpers Permanent locking of plastic Fasteners Speaker components Shock mounts Gears to shaft Wiper blades Acrylic windows Name plates Catheters

Honing stones Security collars O-rinas

insulation pads

Fixturing

Filter caps Jumper wires Heat sinks Gaskets Golf club parts Tennis racquet parts P.C. boards Wire tacking

Potting

Transistors Tamper proofing Adjustable components Fiberglass molds

Product Benefits

- Rapid Cure forms a strong bond at room temperature in less than a minute with contact pressure.
- · Surfaces will bond almost any combination of similar or dissimilar materials.
- Easy Use single component feature, eliminates any mixing.

Performance Requirements

Instantbond 112 meets the requirements of MIL-A-46050C, Type I Class 1, and CID A-A-3097 Type I Class 1.

Typical Properties (Uncured)

Property	Value
Chemical Type	Methyl –2 cyanoacrylate
Appearance	Clear liquid
Viscosity @ 77°F (25°C), cP	2-12
Specific gravity	1.09
Flash point	See MSDS

Typical Properties (Cured)

Cured 24 Hours @ 22°C

Physical Properties

Property	Value
Coefficient of thermal expansion, K ⁻¹ , ASTM D696	100 × 10 ⁻⁶
Coefficient of thermal conductivity, W/(m·K), ASTM C177	0.1
Temperature range, °C, (°F)	-55 to 82 (-65 to 180)
Gap Fill, mm (in.)	0.05 (0.002)

Electrical Properties

Property	Value		
Dielectric Strength, kV/mm ASTM D149	25		
Dielectric Constant @ 0.10 kHz ASTM D150 1 kHz 10 kHz	2 to 3.3 2 to 3.5 2 to 3.5		
Dissipation Factor @ 0.10 kHz ASTM D150 1 kHz 10 kHz	< 0.02 < 0.02 < 0.02		
Volume Resistivity, Ω·cm ASTM D257	2×10^{15} to 10×10^{15}		
Surface Resistivity, Ω ASTM D257	10×10^{15} to 80×10^{15}		

Typical Curing Performance

Cure Speed vs. Substrate

The rate of cure will depend on the substrate used. The table below shows the fixture time achieved on different materials at 22° C / 50% relative humidity. Fixture time is defined as the time to develop a shear strength of 0.1 N/mm².

Substrate	Fixture Time (seconds)			
Steel	20 to 40			
Aluminum	30 to 60			
Zinc Dichromate	30 to 60			
Neoprene	< 10			
Nitrile Rubber	< 10			
ABS	10 to 30			
PVC	30 to 70			
Polycarbonate	20 to 70			
Phenolic	10 to 30			

Cure Speed vs. Bond Gap

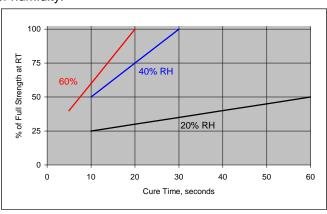
The rate of cure will depend on the bondline gap. Thin bond lines result in high cure speeds, increasing the bond gap will decrease the rate of cure.

Cure Speed vs. Accelerator

Where cure speed is unacceptably long due to large gaps, applying accelerator to the surface will improve cure speed. However, this can reduce ultimate strength of the bond and therefore testing is recommended to confirm effect.

Cure Speed vs. Humidity

The rate of cure will depend on the ambient relative humidity. The following graph shows the tensile strength developed with time on Buna N rubber at different levels of humidity.



Typical Cured Performance

Shear Strength

Cured 24 Hours @ 22°C - tested according to ISO 4587

Substrate	Shear Strength, N/mm² (psi)		
Steel (grit blasted)	20.0 to 30.3 (2900 to 4400)		
Aluminum (grit blasted)	15.2 to 22.1 (2200 to 3200)		
Zinc Dichromate	4.1 to 12.1 (600 to 1750)		
ABS	6.0 to 20.0 (870 to 2900)		
PVC	6.0 to 20.0 (870 to 2900)		
Polycarbonate	5.2 to 20.0 (750 to 2900)		
Phenolic	5.2 to 15.2 (750 to 2200)		
Neoprene	5.2 to 15.2 (750 to 2200)		
Nitrile	5.2 to 15.2 (750 to 2200)		

Tensile Strength

Tested according to ISO 6922

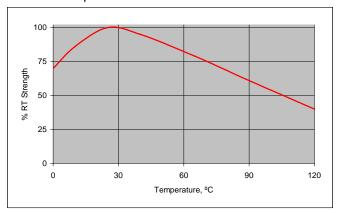
1 00100 according to 100 cc22				
Substrate	Cure Time @ 22°C	Tensile Strength N/mm² (psi)		
Buna-N	30 seconds	≥ 6.0 (≥ 870)		
	24 hours	5.2 to 15.2 (750 to 2200)		
Steel	24 hours	12.1 to 25.5 (1750 to 3700)		

Typical Environmental Resistance

Cured for 1 week @ 22°C Shear Strength, ISO 4587 Steel lap-shear specimens (grit blasted)

Hot Strength

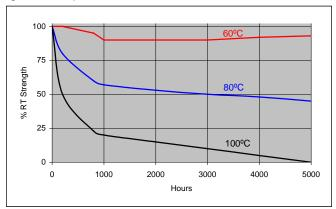
Tested at temperature



Hernon[®] Technical Data Sheet Instantbond 112

Heat Aging

Aged at temperature indicated and tested at 22°C



Chemical/Solvent Resistance

Aged under condition indicated - Tested at 72°F (22°C)

rigod diladi dellatteri illatedida i redica di 12 i (22 e):				
	Temp	% of Initial Strength		
Chemical/Solvent	(°C)	100h	500h	1000h
Motor Oil	40	100	100	100
Gasoline	22	95	95	95
Ethanol	22	100	100	100
Isopropanol	22	95	95	95
Freon TA	22	95	95	95
1,1,1 Trichloroethane	22	95	95	95
Heat / 95% RH	40	70	50	40

General Information

This product is not recommended for use in pure oxygen and/or oxygen rich systems and should not be selected as a sealant for chlorine or other strong oxidizing materials.

For safe handling information on this product, consult the Material Safety Data Sheet (MSDS).

Directions For Use

For best performance bond surfaces should be clean and free from grease. This product performs best in thin bond gaps (0.05 mm).

Disassembly and Cleanup

Liquid Cyanoacrylate should not be wiped with rags or tissue. The fabric will cause polymerization and large quantities of adhesive will heat or cure causing smoke and strong irritating vapors. Always flood with excess water to clean up spill conditions.

Storage

Cyanoacrylate adhesives must be stored under refrigeration at a temperature of $40^{\circ}\text{F} \pm 5^{\circ}\text{F}$ for extended shelf life. Before opening, the containers must be warmed to room temperature, otherwise, water may condense into the bottle and cause hardening of the adhesive. To prevent contamination of unused adhesive, do not return product to its original container.

Dispensing Equipment

Hernon[®] offers a complete line of semi and fully automated dispensing equipment. Contact **Hernon**[®] **Sales** for additional information.

These suggestions and data are based on information we believe to be reliable and accurate, but no guarantee of their accuracy is made. HERNON MANUFACTURING®, INC. shall not be liable for any damage, loss or injury, direct or consequential arising out of the use or the inability to use the product. In every case, we urge and recommend that purchasers, before using any product in full scale production, make their own tests to determine whether the product is of satisfactory quality and suitability for their operations, and the user assumes all risk and liability whatsoever, in connection therewith. Hernon's Quality Management System for the design and manufacture of high performance adhesives and sealants is registered to the ISO9001 Quality Standard.